Downtown Flagler Street Beautification Project

Recap of work done in the month of January 2024

Milestones achieved in January 2024

Phase A (Biscayne Blvd to E 3rd Ave)- Substantial Completion

- Punch List items still pending.
- Working on the foundation for pedestrian railing.
- Grading curb ramp for NW corner of Biscayne.

Phase B (E 3rd Avenue to E 2nd Ave)- Substantial Completion

- Punch List items still pending.
- Installing tree pit grates.
- Replaced oak tree.

Phase C (E 2nd Ave to 1st Ave)

- Installing sidewalk brick pavers.
- Installing oak trees.
- Installing hard scape furniture.
- Installing FPL vault grates.
- Installing roadway brick pavers.
- Installing roadway signs.

Phase D (E 1st Ave to N Miami Ave)

- Installing trench drain grates.
- Installing roof drain connection.
- Grading deterrent area material.
- Installing roadway brick pavers.
- Removing existing light poles.

- Installing sidewalk rail base and sidewalk rails.
- Sealing Drain well.
- Adjusted manholes and valves.
- Sealed all drainage boxes.
- Cleaned all drainage boxes.

Phase A (Biscayne Blvd to E 3rd Ave)

• Grading curb ramp NW corner of Biscayne Blvd.






Phase A (Biscayne Blvd to E 3rd Ave)

• Installing tree pit grates.

Phase B (E 3rd Ave to 2nd Ave)

• Installing tree pit grates.






Phase B (E 3rd Ave to 2nd Ave)

• Replaced oak tree.

Phase C (E 2nd Ave to 1st Ave)

· Installation of roadway brick pavers.






Phase C (E 2nd Ave to 1st Ave)

• Installation of FPL vault grates.

Phase C (E 2nd Ave to 1st Ave)

· Installation of oak trees.





Phase D (E 1st Ave to N Miami Ave)

• Installation of drain grate.

Phase D (E 1st Ave to N Miami Ave)

· Installation of rail base at sidewalk.





Phase D (E 1st Ave to N Miami Ave)

• Installation of roof drains.